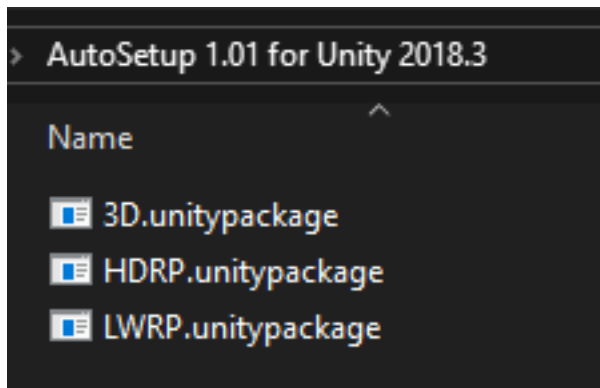
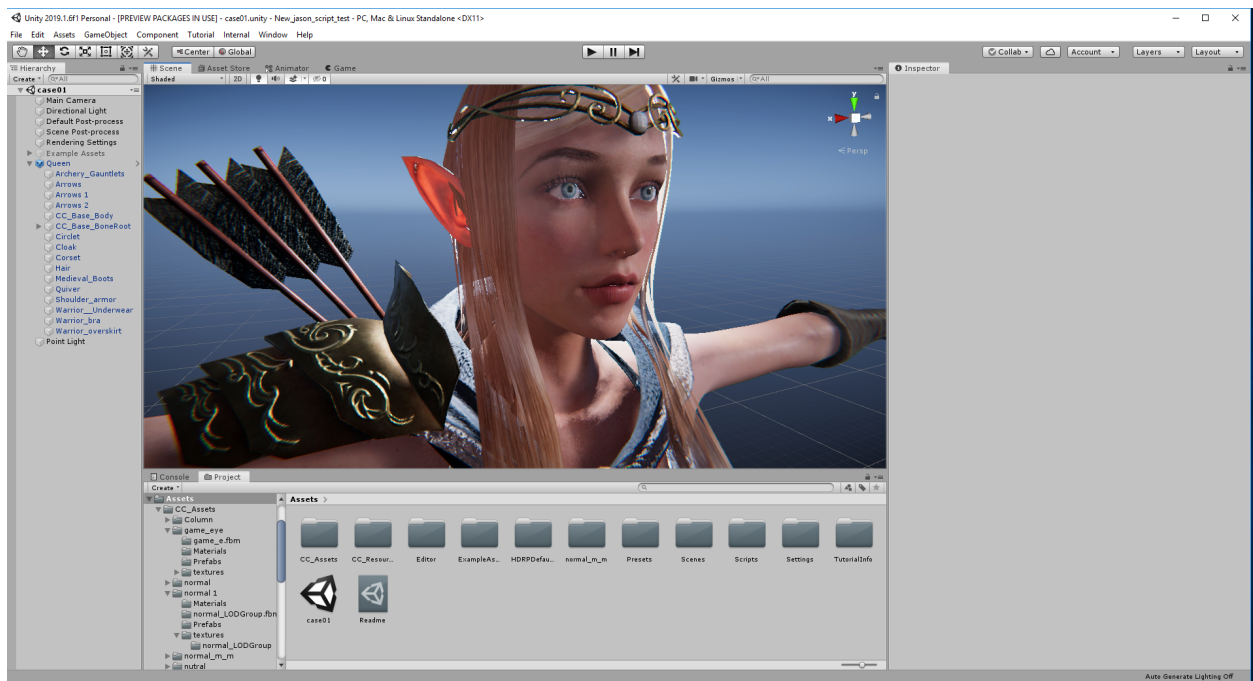


How to update Character Creator & iClone Auto Setup on Unity? (v3.1)

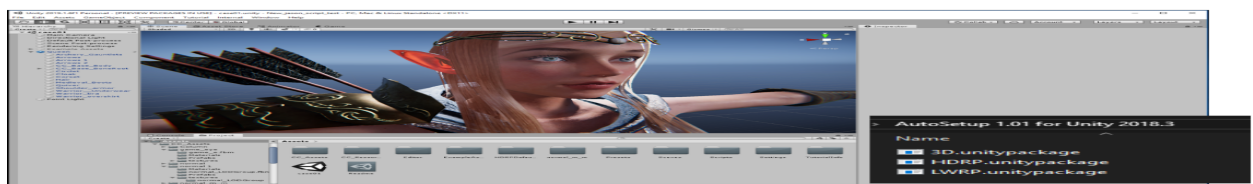
1. Acquire the latest version of Auto Setup.



2. Open Unity Editor.



3. Re-imported LWRP.unpackage, HDRP.unpackage or 3D.unpackage to the project section to replace old version.



How to update Character Creator & iClone Auto Setup on Unity? (v3.1)

*Updates to Auto Setup will remove all textures on all Character Creator / iClone characters. Please reconfigure your material settings after updating Auto Setup.

Reallusion FAQ

<https://kb.reallusion.com/Product/52843/How-to-update-Character-Creator-iClone-Auto-Setup-on-Unity-v3.1>