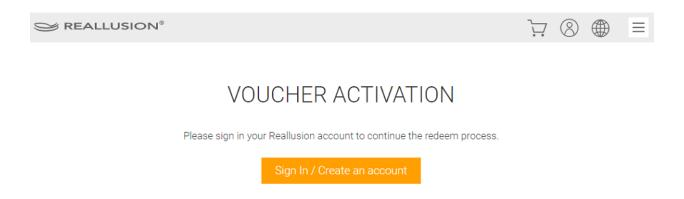
1) Visit the Reallusion's Voucher Activation page to begin the process of redeeming your key. Please note that you can return to this link at any point to redeem a new key after account creation.

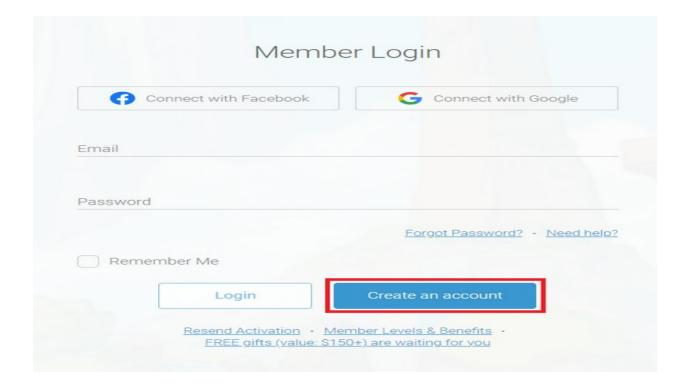
Reallusion's Voucher Activation page:

https://www.reallusion.com/voucher/default.html?type=1

2) Sign in or create your Reallusion account:




a. If you do not already have an account, click "Create an Account".



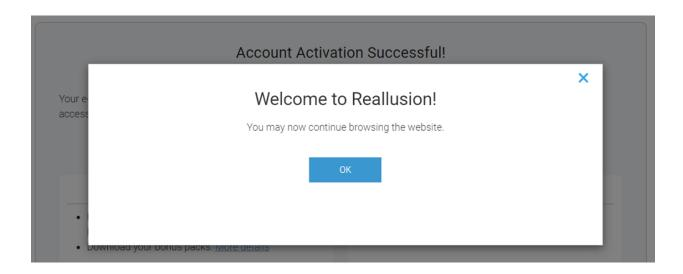
b. You will be informed that you will need to activate your account to proceed. Note: If you are not receiving your activation for your account you can resend it or change the email address from this page. If you are still not receiving the email please reach out to Reallusion's Support team (activate@reallusion.com):

Activate Your Account							
Please click the activation link in the email we've sent to:							
Reallusion Member Center <no-reply@reallusion.com> SUBJECT Reallusion Membership Activation</no-reply@reallusion.com>							
Didn't get the email? Please check your SPAM folder or <u>we can resend it</u> . Wrong address? <u>Change it.</u>							

c. Locate the email and "Complete Your Registration":



d. You will be routed to a new page confirming your activation where you can click the "OK" to precede with redeeming your voucher:



- 3) Locate the voucher code from **Magix's order email** to use in the next activation step.
- 4) Enter your voucher code over at the Reallusion Voucher Activation page and click "Activate":

VOUCHER ACTIVATION

Enter the voucher code to activate the Product to below mem Member account:	ber account.
Voucher Code:	Activate
✓ Lacknowledge that I have read understand and agree to Reallusi	on AP FULA and Content FULA

Note: Make sure the box is clicked after you read the provided EULAs.

5) You will see the product successfully activated here! Click "Download Now" to download your product.

6) Clicking "Download Now" will link you to your "Order History".

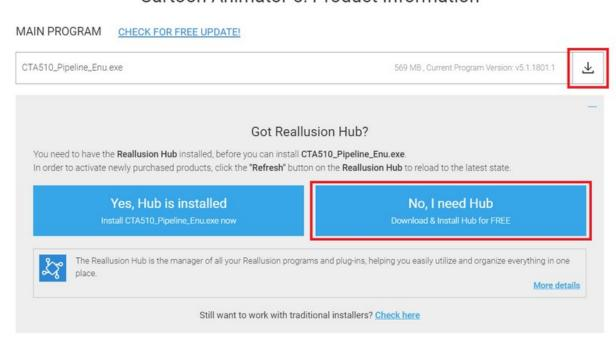
In Order History page, click "Download" to download and **install Reallusion HUB**, which help to better manage the whole installation process:

Order(s) E-Delivery Information

Order ID:									
OrderID	Product =	Qty	Price	Date(UTC)	Download	Export	License	More Info	
- N/A	Cartoon Animator 5 + 12 Principles of Animation in Cartoon Animator	1	N/A	06/06/2023 (Voucher)	View detail	Yes			
N/A	Cartoon Animator 5	1	N/A	06/06/2023 (Voucher)	Download	Yes			
N/A	12 Principles of Animation in Cartoon Animator	1	N/A	06/06/2023 (Voucher)	N/A	Yes		Serial #	

Cartoon Animator 5: Product Information

×



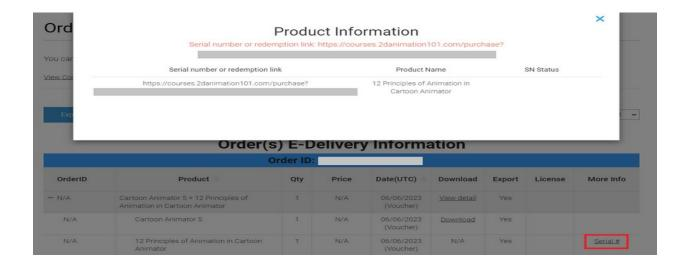
×

7) After downloading and installing Reallusion HUB, you will need to log in your member account in HUB, too.

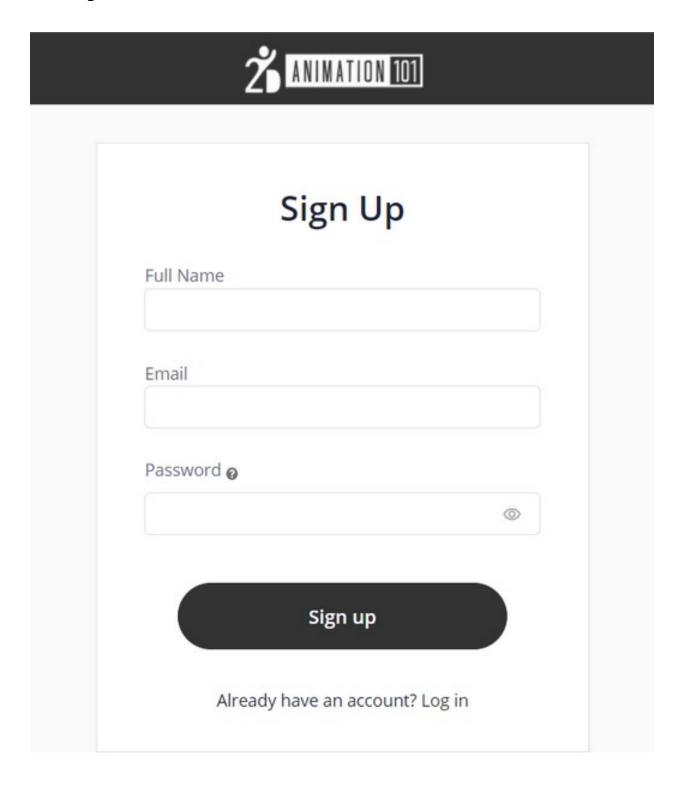
Password Sign in with Facebook Sign in with Google Sign in with Google By signing up I agree to Reallusion's Terms of Use and Privacy Policy.

Please sign in Reallusion Hub

- 8) When you successfully log in, you will see your product (Cartoon Animator 5) is listed in HUB. Click "install" and follow the instruction to complete the whole installation process.
- 9) Go back to "Order History" to view the 12 Principles of Animation in Cartoon Animator Bundle information:



10) Copy the URL and open it with a new browser window. It will lead you to Animation 101 Website to create an account to view the training courses:



Reallusion Software Redemption Instructions for Magix

Please reach out to Reallusion's Technical Support team for any technical issues with these programs.

How to Engage Support Team:

http://kb.reallusion.com/General/50108/How-to-engage-Support-Team

Reallusion FAQ

https://kb.reallusion.com/Purchase/53023/Reallusion-Software-Redemption-Instructions-for-Magix